



REDEFINING **LUXURY DAY BOATING**

BRABUS Marine is the result of the cutting-edge alliance between two of the most renowned companies in their respective genres. Bringing together the award-winning Finnish boat builder Axopar Boats and the long-established, high-performance luxury automotive car producer BRABUS, to redefine luxury day boating through a range of ultra-exclusive and exciting powerboats. BRABUS Marine focuses upon luxury products for global markets with strong ambitions to become one of the world's most iconic boat brands.







BRABUS SHADOW THE INDIVIDUALIST'S RANGE OF YACHTS WITH AN AUTOMOTIVE BLOODLINE

Outstanding performance, power and superior

acceleration, together with easy handling and best in

class drivability, forms the core of a BRABUS Shadow

product. On top of this, every BRABUS Shadow has an

instantly recognizable design and strikingly gorgeous

looks

All boats within the range are painstakingly hand crafted to the highest possible standards by skilled technicians utilizing the finest materials, newest technologies and bespoke engineering. Revel in the excitement of getting back behind the wheel, feeling the power and enjoying the unrivalled thrill of these well-mannered, super-fast and easy-handling boats.

The BRABUS Shadow range is designed for a select group of boat owners who want to enjoy the very best exclusive boating experience for absolute individualism, ultimate luxury and seriously impressive power and performance.

Adopting the identical philosophy of BRABUS supercars, whereby a premium car, as the Mercedes-AMG range is utilised as a platform from which BRABUS build their supercars, we transform and redefine a selective range of Axopar boats into BRABUS Shadow superboats.





BRABUS SHADOW 500 BLACK OPS

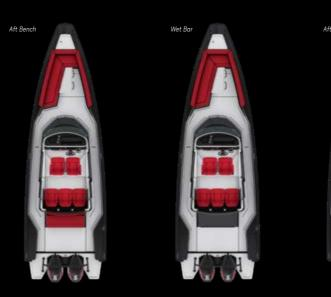
Following 40 years of history & heritage laid down by which can take up to six weeks to reach the required BRABUS, we always celebrate the launch of a new BRABUS Shadow model with a Limited-Edition 'collector's series'. All models are exclusively launched in the Advanced design engineering and use of high-tech, combination for a Limited Edition.

The BRABUS Shadow 500 Black-Ops '1 of 28' is hand-built with focus on precision and finish. Fairing, painting and polishing the Limited-Edition version to the quality required is a highly labour-intensive, skilful and painstaking process, with no automation process,

signature paint scheme Gunmetal Grey, combined with selective materials incur a superior level and lengthier vibrant BRABUS Red exterior seating; a most striking period of manufacturing. As a result, every owner of a new Shadow will experience a far higher, superior level of individual design and performance, uncommon for a boat in this size-range.







'1 OF 28' LIMITED EDITION

BRABUS SHADOW 500 CABIN BLACK OPS



BRABUS SHADOW 500 BLACK OPS

'1 OF 28' LIMITED EDITION

With +50 knots performance waiting to be unleashed, phenomenal acceleration and massive torque available from Mercury Marine's latest twin V8-powered XS Pro FourStroke engines, who would not be tempted by the prospect of getting behind the wheel of the BRABUS Shadow 500?



Positioned at the very top of the 30ft sports-weekender market, The BRABUS Shadow 500 is a beautifully designed and captivating 'thrill-seeker'; on one hand a boat with mesmerizing performance, yet with comfortable, day-long cruising capability and luxurious refinement on the other.









AN EXCEPTIONALLY QUICK, 'GO ANYWHERE' DRIVER'S BOAT


Given the 'dual-personality' status of every BRABUS Shadow, these boats deliver a serious turn of speed and 'kick in the back' acceleration, whilst still being fully capable of taking out friends and family in a highly luxurious and comfortable environment. When your destination has been reached, and the engines are turned off, you and your guests can truly appreciate the ultimate luxury and versatility of a Shadow 500's onboard creature comforts, for a truly sublime day out on the sea.





THE PERFECT SUPERYACHT TENDER

Superyacht owners, their families and VIP guests like to arrive in style, in a tender that oozes the same high-class visual appeal as the finest superyachts. The Shadow 500 Cabin is practical, versatile and capable of safety transiting passengers from ship-to-shore, whatever the weather, even in arduous sea conditions if necessary. The 2ft 8in shallow draft enables access to all kinds of places that larger yachts cannot reach, enabling owners to discover hidden bays and idyllic anchorages.





SELF-INDULGENT LUXURY THROUGHOUT

The Shadow 500 offers sumptuous, superior surroundings that provide the highest possible onboard comfort when anchored. It truly is the perfect luxury platform upon which to spend quality time with friends and family when you are away for a day out at sea or out on island-hopping adventures.



BRABUS SHADOW 500

The BRABUS Shadow 500 will allow your creativity to flow with a choice of three chic and contemporary gelcoat colors, giving you the possibility to truly express your inner self. Enjoy the practical and versatile spaces, with plenty of creature–comforts for lazy weekends with friends and family, and the added adrenalin rush of knowing there's a pair of powerful, lightweight, V8 Mercury Marine engines attached to the back, waiting to be unleashed at a moment's notice!









The Shadow 500 range is a cut above the usual standard of 30ft sports—weekenders. With three contemporary gelcoat colors, several upholstery options, and many optional upgrades to choose from, discerning owners have the possibility to create a unique Open, T–Top or Cabin boat with awe inspiring performance and drop–dead gorgeous BRABUS looks that will turn heads wherever it appears.





BRABUS SHADOW 500

A thrill–seeker with mesmerizing performance, built with exactly the same level of equipment and obsessive attention to detail as the Limited–Edition version, the standard Shadow 500 shares the same superior performance, drivability and torque, delivered by Mercury Marine's latest twin V8 engines, delivering the ultimate luxurious driving experience.

Take pleasure in customizing your boat by selecting one of three available gelcoat colours for your Shadow 500, and let your boat truly express your personality. Choose from our modern and contemporary colours; Platinum Grey, White Grey, and Glacier Blue (available from Sept 2019), and finish your customization by selecting one of the two available seat fabric/sunpad cushion colours; BRABUS Red or BRABUS Cappuccino.





BRABUS SHADOW 500 CABIN

The stunning and exceptionally fast +50 knots coast-to coast commuter and adventurous 'shadow' boat for the world's finest superyachts..

Anyone who craves excitement will adore the unrivaled combination of sheer power, speed and protection from the elements in a boat of this size. The BRABUS Shadow 500 Cabin requires no compromises in fun, whilst offering 'multi-purpose' versatility as a compact passage maker, stylish coastal commuter, or pleasure-seeker for owners of large yachts who long to get back behind the wheel.

This Cabin version is ideal for thrill-seeking island explorations, with a comfortable, inviting and extremely civilized interior space that oozes luxury. Why let the weather dictate how you spend your day? With a warm and cozy fully-enclosed Cabin, this is a true all-weather performer that's perfect for colder weather climates or rough conditions. Within hot climates, customers can open-up the electric sliding-roof and have the large, side-opening doors thrown wide open, to embrace the sun and air whilst powering across the water at +50






DRESSED TO IMPRESS

Attractive, bold and ultra-stylish design. Angular lines with a long, low-centre-of-gravity hull, combined with practical and versatile deck layout options. Choose from Aft bench, Wetbar or Day-Cruiser Aft-Cabin accommodation package for the perfect deck option to fulfil your need.





THE BEST HANDLING HULL OF ITS CLASS

Families and guests need to feel safe, secure and protected from the minute they step onboard, whilst owner or its professional captain love the fact this is one of the most thrilling driving experiences, best handling and most seaworthy hulls in this size range. The Shadow 500 is equally capable working as a comfortable luxurious day-cruiser, a true workhorse, a thrill-seeker for speed lovers, a dive-excursion boat, water-sports boat or sports-fishing boat.





MAIN SPECIFICATIONS - OPEN

| Draft to props 0,80 m / 2ft 8in Weight (excl. Engine) 1.840 kg / 4.056 lbs Fuel Capacity 280 litres / 74 ga Construction GRI Classification B:6 - C:5 Max. speed range +50 knots Outboard engines 2x Mercury V8 ProXS 250 Hull design Twin stepped 20 degree V "Sharp entry hull | Overall Length (inc | l. Engine) | 9.53 m / 31ft 3ir |
|---|---------------------|-----------------|----------------------------|
| Weight (excl. Engine) Fuel Capacity Construction Classification Max. speed range Outboard engines Twin stepped 20 degree V "Sharp entry hull | Beam | | 2,95m / 9ft 8ir |
| Fuel Capacity Construction GRF Classification B:6 - C:5 Max. speed range Outboard engines 2x Mercury V8 ProXS 250 Hull design Twin stepped 20 degree V "Sharp entry hull | Draft to props | | 0,80 m / 2ft 8ir |
| Construction GRI Classification B:6 - C:5 Max. speed range +50 knots Outboard engines 2x Mercury V8 ProXS 250 Hull design Twin stepped 20 degree V "Sharp entry hull | Weight (excl. Engi | ne) | 1.840 kg / 4.056 lbs |
| Classification B:6 - C:5 Max. speed range +50 knots Outboard engines 2x Mercury V8 ProXS 250 Hull design Twin stepped 20 degree V "Sharp entry hull | Fuel Capacity | | 280 litres / 74 ga |
| Max. speed range +50 knots Outboard engines 2x Mercury V8 ProXS 250 Hull design Twin stepped 20 degree V "Sharp entry hull | Construction | | GRF |
| Outboard engines 2x Mercury V8 ProXS 250 Hull design Twin stepped 20 degree V "Sharp entry hull | Classification | | B:6 - C:9 |
| Hull design Twin stepped 20 degree V "Sharp entry hull | Max. speed range | | +50 knots |
| | Outboard engines | | 2x Mercury V8 ProXS 250 |
| Accommodation / Berth* 2 persons | Hull design | Twin stepped 20 | degree V "Sharp entry hull |
| | Accommodation / | Berth* | 2 persons |

^{*} Aft cabin option

MAIN SPECIFICATIONS - CABIN

| Overall Length (inc | cl. Engine) | 9.53 m / 31ft 3in |
|---------------------|-----------------|-------------------------------|
| Beam | | 2,95m / 9ft 8in |
| Draft to props | | 0,80 m / 2ft 8in |
| Weight (excl. Engi | ne) | 1940 kg / 4277 lbs |
| Fuel Capacity | | 280 litres / 74 gal |
| Construction | | GRP |
| Classification | | B:6 - C:9 |
| Max. speed range | | +50 knots |
| Outboard engines | | 2x Mercury V8 ProXS 250 |
| Hull design | Twin stepped 20 | O degree V "Sharp entry hull" |
| Accommodation / | Berth* | 2 persons |
| | | |

^{*} Aft cabin option



REDEFINING **LUXURY DAY BOATING**

BRABUS Marine; the cutting-edge alliance forged between Axopar Boats, the world's most talked about day-boat/sports-weekender range, and BRABUS, one of the world's leading high-performance supercar producers.

Where Scandinavian design meets German engineering. BRABUS Marine is devoted to building and developing ultra-exclusive, supremely exciting boats; the result of two companies united in the extreme.

brabusmarine.com